



#### How to Write a Sentence K-2

Full Copyright EdZone Publishing LLC

Contact: Valerie McClintick & Lacey Falco


Not to be stored in any file sharing database or group for any reason.


Not to be printed in mass quantity.


Images © Hidsey's Clipart, Kari Bolt Clipart, Dancing Crayon Designs, Marceline Attard,

Cover Image and Logo © Mighty Island


### **Shop our eStore for more writing resources!**







## Weekly Guide



#### Weekly Chart



# Worksheet (x4)

Remember:	Nome Underline the	0000 FOR SUPPLEO
NOUNS	□ Put a box are	
toothbrush	A city	dog 💮
# mom	bou %	girl XXXX
8 4		bed (VV)
I chur	18/20	sandwich
Write tw	o nouns for each cate	gory.
People:		
Places:		
Things:		
Now to write a Distinct	www.EdTonePublishing.com	Train Librari Sell

#### How to Use:

This 8-week program will provide step-by-step sentence building lessons for K-2 students. A wonderful first-introduction to writing, this program is designed to be engaging and simple to implement in a homeschool or classroom setting. Follow-up with our How to Write a Paragraph Program.

**Weekly Guide:** For each week, a simple teaching guide outlines a suggested weekly format. This includes weekly goals, verbal reminders, additional materials list, and a 4-day teaching outline. Weekly goals give you a quick glance at what is being taught each week. Verbal reminders are quick helps and teaching tips you can give to students as they work through the week. The additional items list tells which of the charts are needed and any extra materials required. Finally, a suggested outline maps out a 4-day teaching week for simple 5-10 minute lessons. These are not required but will provide students with greater understanding of the weekly topics.

**Teaching Charts:** All charts are provided in the back of the curriculum. We suggest printing these charts on cardstock for durability as they can be used for years to come. Hang charts in the classroom, a freestanding plastic sign holder, or store in page protectors inside a three-ring binder.

**Weekly Worksheets:** Following the short lessons, students will complete one worksheet each day to practice their new skills. These worksheets include simple reminders and a self-led checklist for completion.

