





#### Thanks for downloading!

#### Copyright 2015 Valerie McClintick

#### <u>www.PreschoolMom.com</u> <u>www.ChristianPreschoolPrintables.com</u>

Permission to print for single family use only.

Purchase a Co-Op or Classroom license Here

No mass distribution, please read our Full Terms of Use.

Images Full Copyright

Kari Bolt Little Red's Clipart Pink Cat Studio

Zip a Dee Doo Dah Designs Ink N Little Things


Fonts licensed through **Kimberly Geswein Fonts** & Fonts 4 Teachers


Cover Image Full Copyright PreschoolMom.com 123rf/scanrail & Mighty Island


Scripture quotations marked (ESV) are from the ESV<sup>®</sup> Bible (The Holy Bible, English Standard Version<sup>®</sup>), copyright © 2001 by Crossway, a publishing ministry of Good News Publishers. Used by permission. All rights reserved.


Scripture quotations marked (KJV) are from the KJV Bible under U.S. Public Domain.

#### Visit our **eStore** for more!









# Getting Started

Gathering Supplies: As you will be using this alphabet binder heavily over the coming months I suggest you purchase a durable binder and confirm that it can hold up to 650-700 pages. If you like you can purchase at 26 page separators or binder tabs with labels or a custom pack of alphabet tabs. Keeping each letter spaced in your binder helps as you progress through the curriculum. You will also need a Bible to read each weekly story and verse.

Assembly: Because our Bible ABC Curriculum prints in a Letter of the Week format you simply need to divide each letter into its corresponding section in your binder. With this you will be set with 4-5 worksheets and/or activities each day over 4 days a week for the next 26 weeks. Below you can read the suggested order of the worksheets and games and if necessary rearrange them to suit your schedule.

**Game Prep:** For each letter there are four resources that need cutting (Flashcards, Bingo, Quilt and Crown). If your child is not yet ready to practice scissor skills, you can cut these out beforehand as part of your initial binder preparation. Store items in a binder pocket or pencil pocket for easy access. Many games can be used as review or built upon as children learn subsequent letters, so you might keep a folder in the back of your binder.

LETTER	BIBLE THEME	BIBLE VOCAB	BIBLE VERSE	CHARACTER OF GOD	CHARACTER VERSE
A	Adam & Eve	Image	Genesis 1:26	Creator	Genesis 1:1
В	Bible	True	Psalm 33:4	Truthful	Psalm 33:4
С	Commandments	Keep	John 14:15 ESV	Love	1 John 4:8
D	Daniel	Refuge	Psalm 46:1	Protector	Psalm 46:1
Е	Earth	Steward	Genesis 1:1	Eternal	Psalm 146:6 & 10
F	Fruit of the Spirit	Fruit	Galatians 5:22-23 ESV	Upright	Psalm 25:8
G	Goliath	Almighty	Jeremiah 20:11 KJV	Warrior	Jeremiah 20:11
Н	Heaven	Eternal	Revelation 4:8b KJV	Holy	Revelation 4:8b
I	Isaac	Provide	Genesis 22:14 KJV	Provi der	Genesis 22:14
J	Jesus	Savior	Luke 2:11	Savior	Isaiah 43:11
K	King	Wise	Psalm 72:11	Wise	Romans 11:33
L	Lamb	Shepherd	Psalm 23:1a	Shepherd	John 10:11
M	Moses	Deliverer	Psalm 18:2	Deliverer	Psalm 18:2
N	Noah	Favor	Genesis 6:8	Gracious	Psalm 103:8
0	Olive Branch	Faith	Lamentations 3:23b KJV	Faithful	Lamentations 3:23b
P	Pray	Comforter	Psalm 145:18 ESV	Comforter	Psalm 145:18
Q	Queen	Courageous	Joshua 1:9	Defender	Psalm 54:4-7
R	Resurrection	Redeem	Job 19:25 ESV	Redeemer	Ephesians 1:7
S	Samson	Strength	Psalm 28:7	Strength	Psalm 28:7
T	Tower of Babel	Glory	Psalm 111:3	Glorious	Psalm 111:3
U	Universe	Infinite	Revelation 22:13 ESV	Infinite	Revelation 22:13
V	Vine	Abide	John 15:5 ESV	True Vine	John 15:1
W	Whale	Salvation	Jonah 2:9	Salvation	Jonah 2:9
X	Crucifix	Mercy	Ephesians 2:4b-5a ESV	Merciful	Ephesians 2:4b-5a
Y	Yoke	Burden	Matthew 11:28 KJV	Helper	Matthew 11:28-30
Z	Zacchaeus	Cleanse	1 John 1:9 KJV	Just	1 John 1:9

#### **General Overview:**

The general purpose of this curriculum is to present children with small bits of Biblical truth so bit-by-bit they can build a strong foundation and identity in Christ. Each week you will introduce children to a new letter and a corresponding Biblical character or theme. Scripture references and talking points are provided, as well as vocabulary and attributes of the character of God. Scripture memorization includes a thematic and key Bible verse each week. The above outline can be used as reference and planning guide for the duration of the curriculum. Below, you will find a suggested calendar for each four day week, as well as detailed information about each activity page. If you find you are in need of more, you can add more weight to this curriculum by adding in our <u>review pack</u>, <u>craft projects</u>, <u>games</u> or holiday activities, however these are completely optional.

# Suggested Calendar

# 4 Days a Week

Monday	Tuesday	Wednesday	Thursday
Character of	Beginning Letter	Blank Letter	Alphabet Memory
God	Chart	Activity Choice	Flashcards
How to Write	Bible Memory	I Can Find the	Bible Graphing
Stroke Chart	Verse \ Vocab	Letter	
Bible Coloring	Bible Verse	Letter Trace	Write and Read
Page (read story)	Copywork	Worksheet	Blank Worksheet
Bible Handwriting	Race to the Top	Bible ABC Quilt	Bible Crowns
Practice Page	Worksheet	Activity	
	Bible Maze	Daily Math	***BINGO***
	Activity Sheet	Worksheet	

#### Monday:

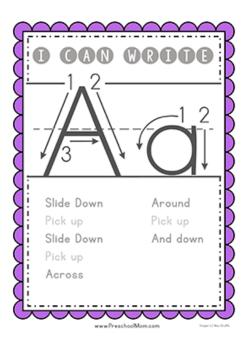
Character of God: The weekly theme, memory verse and vocabulary are all tied in with an

important character quality of God. Discuss and pray with children, thanking God for this quality. You might hang the character quality on the wall for review.

**How to Write Chart:** Use the chart to introduce children to the proper formation of both the uppercase and lowercase version of the letter. Key words are written below to gently guide your child with their finger to practice.

**Beginning Letter Bible Coloring:** This is a simple coloring page featuring the upper and lowercase letter a beginning letter picture and word to color. While children are coloring you can read a corresponding Bible story or discuss the weekly theme.

**Bible Handwriting Practice Page:** This page reminds children of the proper letter formation and strokes. Beginning letter words are shown to provide ample practice opportunity.



## Tuesday:

**Beginning Letter Chart:** Shows children 10 different beginning letter words. Hang in the classroom, practice letter sounds, play tic-tac-toe, print two for a matching game....etc.

**Bible Memory Verse:** This is a simple verse for children to work on memorizing for the week. Each day you'll want to review the verse with your child.

**Bible Verse Copywork:** This is a coloring page and beginning handwriting tracing page for the weekly verse.

Race to the Top: This is a fun game played with a paperclip spinner. Children spin the paperclip and then trace the correct winner (uppercase or lowercase). The first letter to the crown wins! Follow up questions guide children through less and more and inequalities.

**Bible Maze:** A simple follow up worksheet with mazes and small motor control art activities.



Preschool Morn.com

#### Wednesday:

**Blank Letter Pages:** These are very versatile and can be filled in with play dough, stamps, designs, stickers, things that start with that letter....etc. You might print multiple copies of these if you have crafty kiddos.

**I Can Find the Letter:** This is a worksheet for children to find and count the upper and lowercase letters.

**Letter Trace:** Children trace the uppercase and lowercase letters by using the guides provided. Opportunity is provided to make their own letters and color in a beginning letter picture for each row they complete.

**ABC Quilt Square:** Children color and cut out uppercase and lowercase letters, pasting them onto their a quilt square.


The quilt square is cut out and placed on the wall to build upon throughout the curriculum.



## Thursday:

Daily Math Worksheet: This is a simple worksheet but includes a variety of math skills over the course of the curriculum. Counting, Measuring, Addition, Tally Marks, Patterns, Ordinal Numbers, Positional Words, Number Line and more. The goal is to provide simple daily tasks children can build upon.


**Count & Graph Worksheets:** Children count up the letter items and then graph them accordingly. The first half of the alphabet features up to 5 total items, and the second half reaches 10 total items.

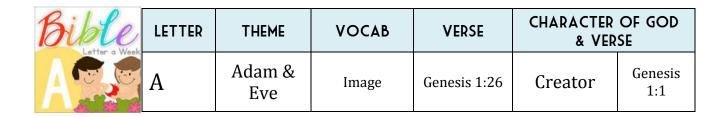


**Write & Read Worksheets:** This is a simple tracing page for children to fill in the missing beginning letter on their own without tracing. The font of the entire word is light so children can then trace the entire word if they desire.

Bible Crowns: At the end of each week, children design and decorate their own Bible crown.

**4 in a Row Bingo:** Finish out your Letter of the Week by playing a fun game of BINGO!





Monday	Tuesday	Wednesday	Thursday
Character of	Beginning Letter	Blank Letter	Alphabet Memory
God	Chart	Activity Choice	Flashcards
How to Write	Bible Memory	I Can Find the	Bible Graphing
Stroke Chart	Verse \ Vocab	Letter	
Bible Coloring	Bible Verse	Letter Trace	Write and Read
Page (read story)	Copywork	Worksheet	Blank Worksheet
Bible Handwriting	Race to the Top	Bible ABC Quilt	Bible Crowns
Practice Page	Worksheet	Activity	
	Bible Maze	Daily Math	***BINGO***
	Activity Sheet	Worksheet	

### **Bible Reading:**

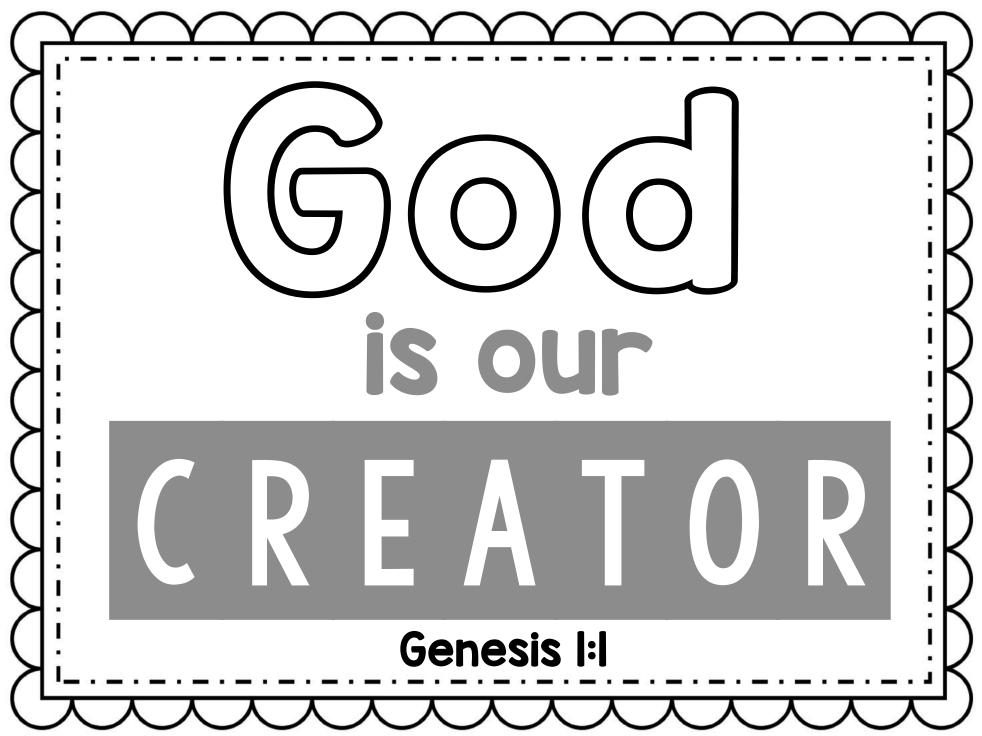
Below is a suggested scripture or children's story to read on Monday.

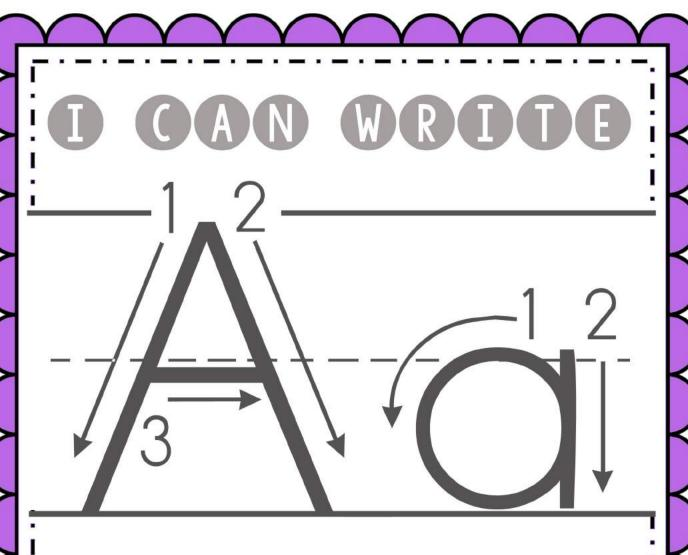
- Genesis 1 & 2
- The Story of Adam & Eve

#### **Talking Points:**

Below are some quick thoughts to discuss with children during the week's lesson.

 How was Adam created? How was Eve created? Who created them? What is an image? Is it an exact copy...?





Slide Down

Pick up

Slide Down


Pick up


Across

Around

Pick up

And down







od soid, Let us moke mom Genesis I:26 kJV

# image

Similar in appearance.


Made to look like a

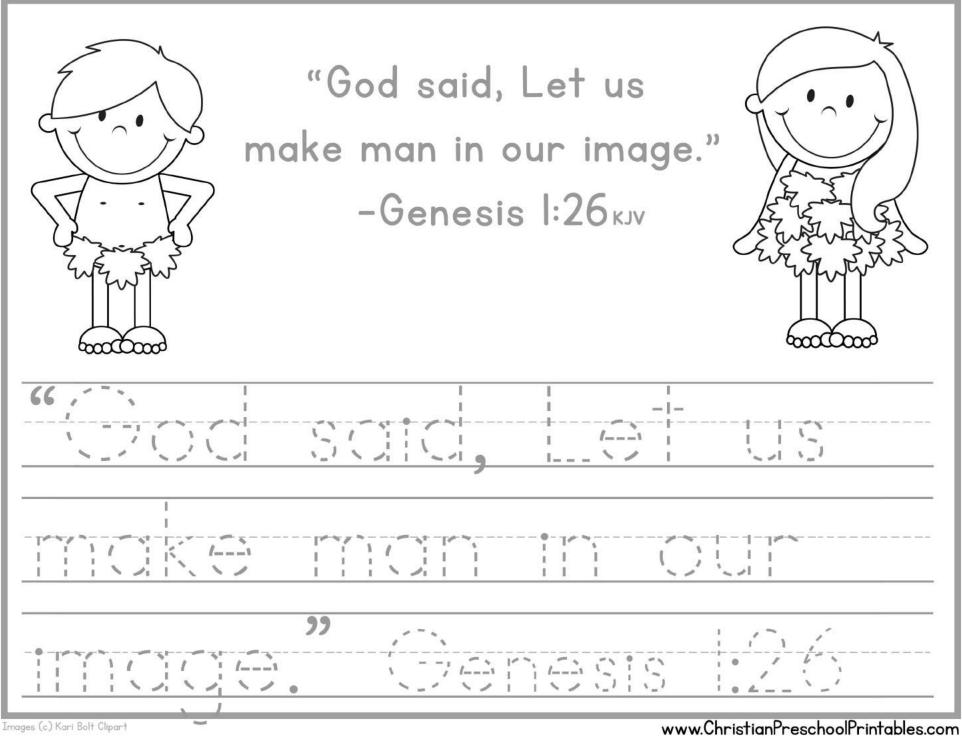


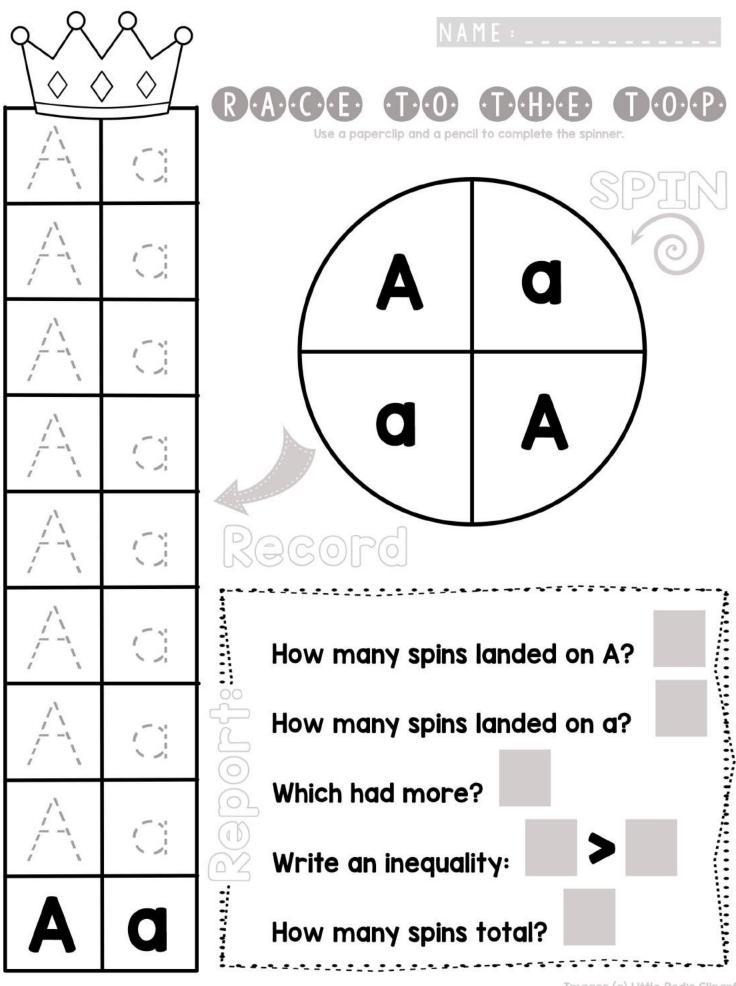
thing.

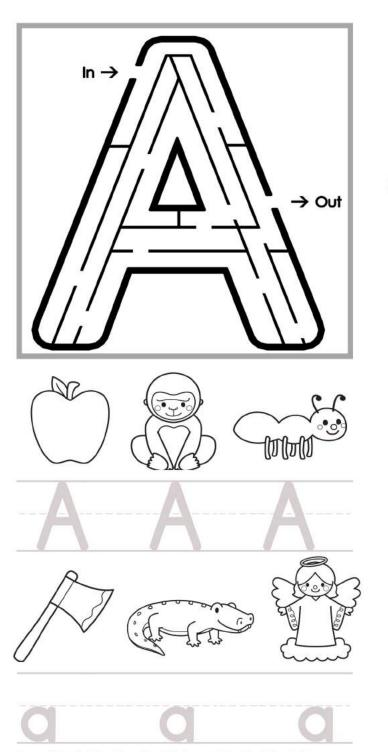
"God said, Let us make man in our image" Genesis 1:26 KJV













Trace & Say:



"Let us make man in our image."

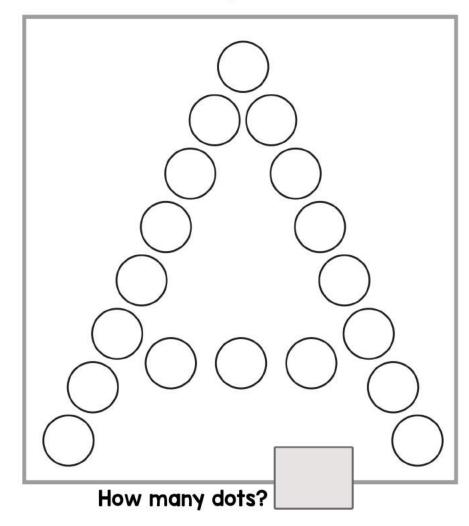
Genesis I:26 KJV




www.PreschoolMom.com


#### Fill in the letter dots:

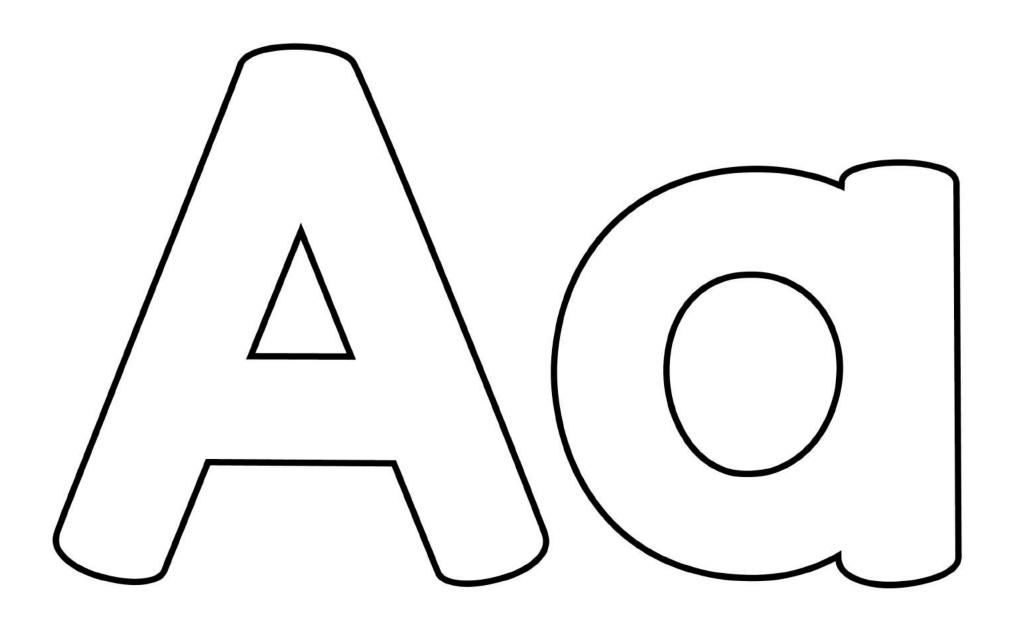
(Stickers, Q-tip dots, Markers)

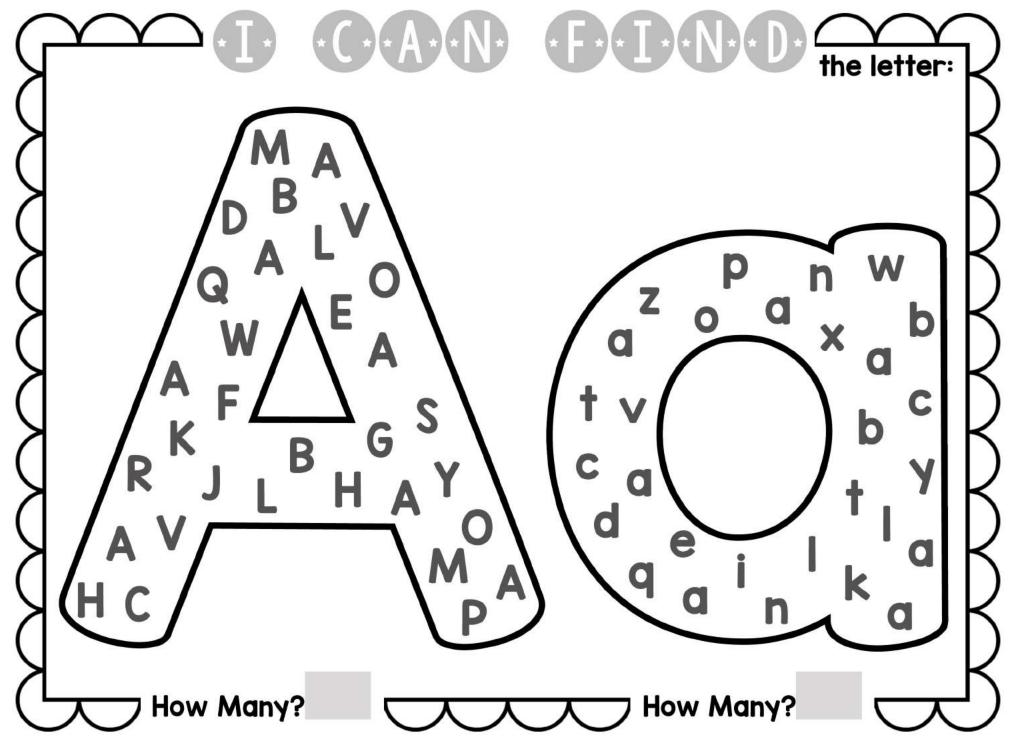

















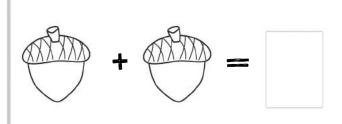
www.PreschoolMom.com

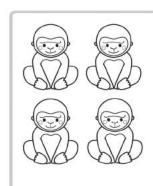
Give the ant six legs:





Add






Count & Tally

Circle what comes next:

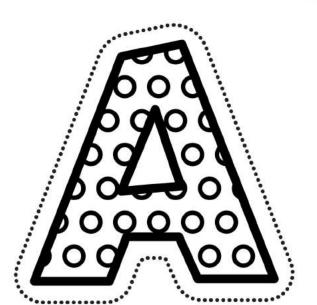


Color the 1st apple. Put an X on the 5th apple.



Draw: 2 + | = 3 + =

# l. Color 2. Cut Out






3. Paste

4. Cut out



Genesis I:26 KJV





GRAPH						
			1	6.0	88	
A	a					

Images (c) Little Red's Clipart & Kari Bolt

www.PreschoolMom.com



Write and read words that begin with letter a.

_			
	aan		dam
	nt	nt	nt
	хе	хе	хе
	lligc	rota	
	nge		gel
	ре	ре	ре
	stro	onau	

