ABC MAGNET TASK CARD PACK





TASK CARDS: MAGNET ALPHABET MATS

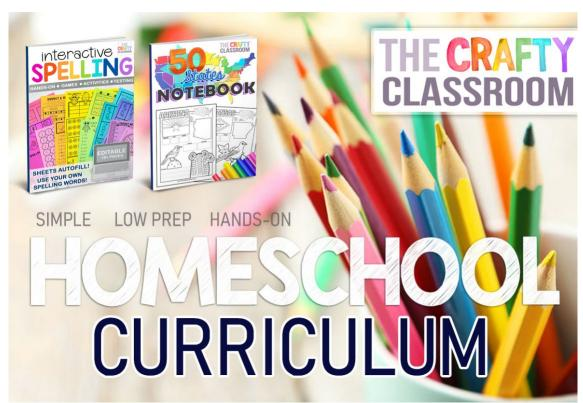
Full Copyright Valerie McClintick LLC

Images & Fonts Full Copyright: KTD Fonts, Bunny on a Cloud, Creative Clips Rainbow Sprinkle Studio, Kari Bolt, KG Fonts

Contents of this download are not to be stored in any sort of file sharing system or printed in mass quantity. **Piracy Copyright Laws Apply**, do not link directly to this PDF file, or in any manner present this file as your own digital content. Images hold full copyright and are not to be manipulated or altered in any way. You may not distribute this file in digital or physical format. This digital file, or the printed variation is not to be sold, or given away freely in any manner, including selling or giving away as a preassembled version of the product. This file is for your own personal homeschool, classroom, or educational use only. Please ensure you have purchased the proper licensing for classroom use.

For all copyright questions, please contact Valerie McClintick LLC: support@thecraftyclassroom.com

Visit our **Shop** for more Hands-On Learning:





Product Features:

This ABC mat pack includes 34 alphabet exercises with a variety of important skill sets. Our fine motor magnet mats include 12 ABC mats for uppercase and lowercase letters. In addition, students will identify their alphabet by using letter mats to match their ABCs with adorable, colorful objects. Kids will gain even more opportunities to master uppercase, lowercase, consonants and vowels using our task cards A-Z.

How to Use:

Our ABC exercises are great for using with young students developing their fine motor skills while learning all letters of the English language. Here's what's included in our packed-full of ABC goodies:


- Utilize the 12 alphabet mats for teaching letters by instructing students to match their uppercase and lowercase magnets to their respective mats placed in front of them.
- Lay out 3 lowercase and 3 uppercase chart mats for students to match common animals using cut out matching cards. Your students will love matching their alphabet with multiple sea creatures and land animals as they build common words.
- Provide Magnet Mystery Words Worksheet to kids ready to practice writing words they created using ABC magnets.
- Using Uppercase and Lowercase Mats, review their letters to confirm mastery.
- Cut out all letters shown on 7 task cards to review or introduce consonants vs yowels.

Needs:

Students will need a set of colored pencils, scissors, and uppercase and lowercase letter magnets.

Q - Z lowercase		b	C
d	e	4	9
h			k
P	q		8
+	U		
		Z	PRESCHOOLMOM.COM

Images(c) Kari Bolt, Creative Clips, KTD Fonts



s) Kari Bolt, Creative Clips, KTD Fonts

























































































































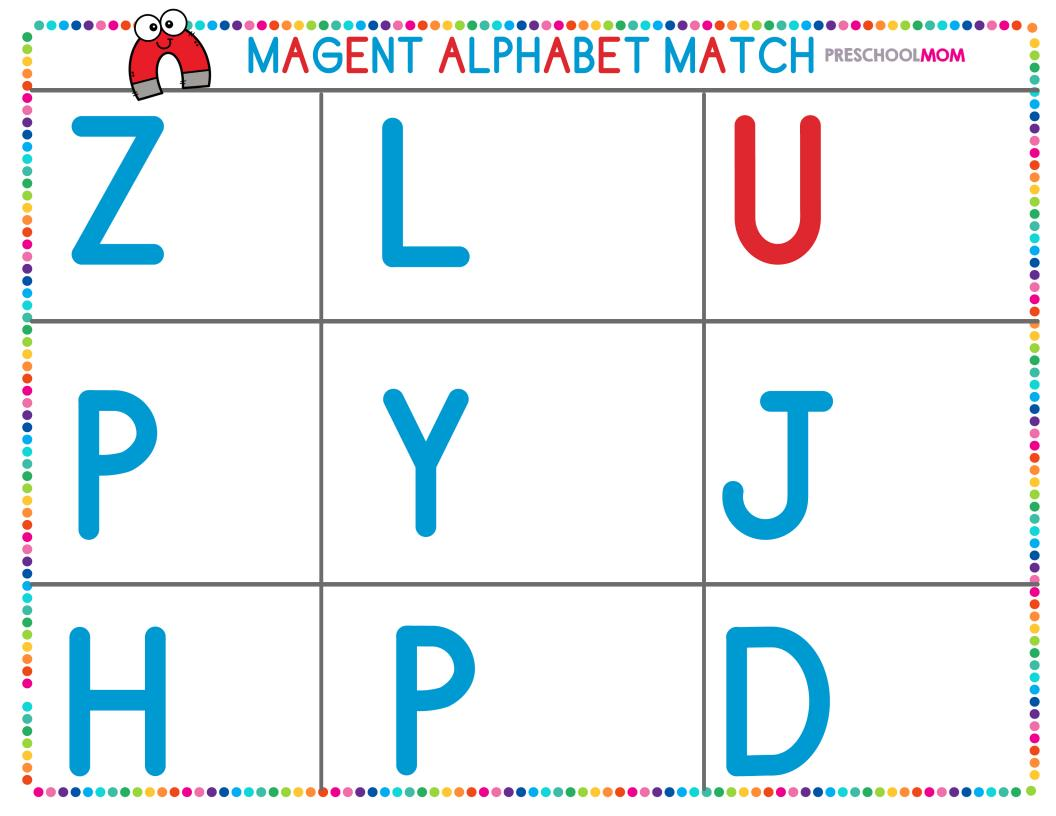































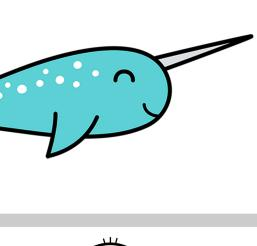











































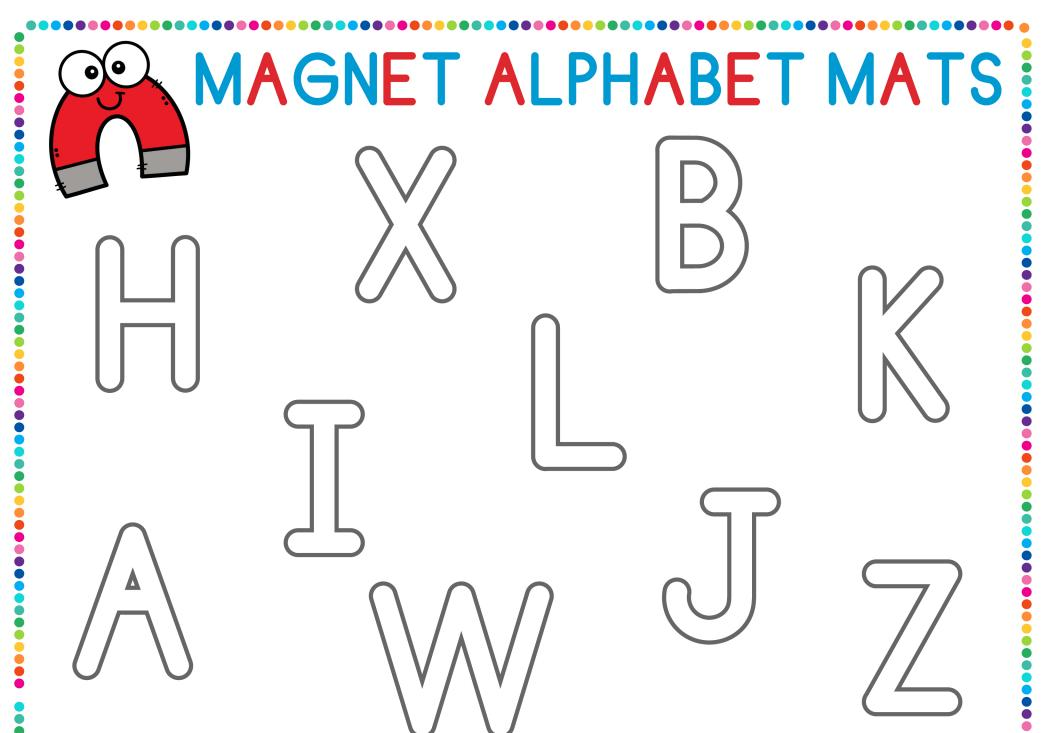




























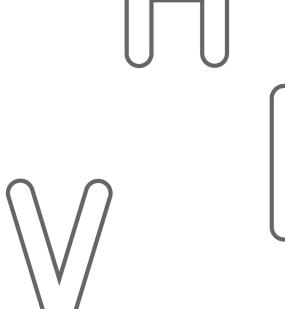































































































































































MAGNET MYSTERY WORDS



Write the words y	ou created below:
	<u> </u>

UPPERCASE



lowercase

PRESCHOOLMOM.CON







aeiou



PRESCHOOLMOM.COM

